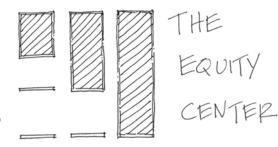
Co-Producing (Climate) Equity Atlas

Barbara Brown Wilson, PhD

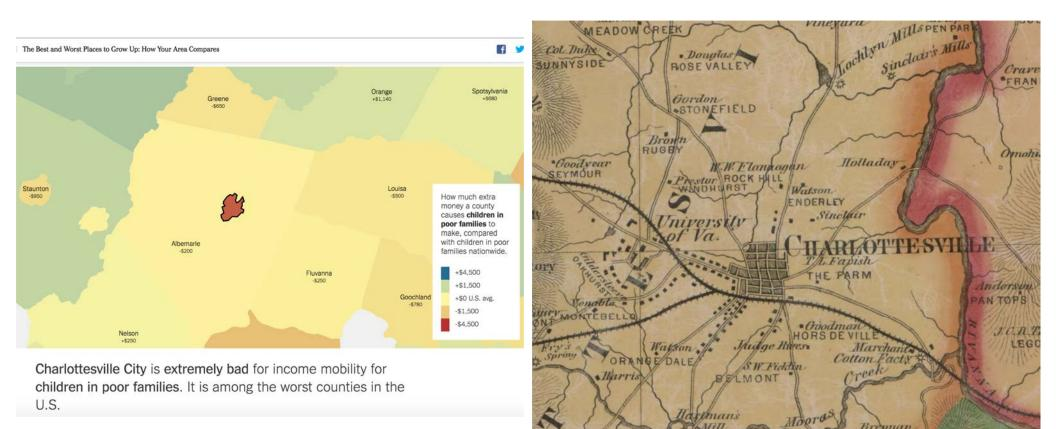
Faculty Director, The Democracy Initiative Center for the Redress of Inequity Through Community-Engaged Scholarship <u>http://virginiaequitycenter.org/</u>

&

Associate Professor Urban and Environmental Planning School of Architecture The University of Virginia <u>bbwilson@virginia.edu</u>







ina

Mill

R.

Davis

NYT 2015 interactive map based on Chetty and Hendren, "The Impacts of Neighborhoods on Intergenerational Mobility" ,

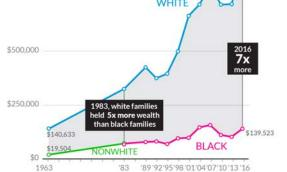
Green Peyton Map 1875

Brennan

CARLTON Monticello



Average Family Wealth by Race/Ethnicity, 1963-2016



\$750,000 \$500,000 \$500,000 \$250,000 \$250,000 \$250,000 \$250,000 \$250,000 \$250,000 \$250,000 \$250,000 \$250,000 \$250,000 \$2016 \$500,000 \$2016 \$500,000 \$2016 \$500,000 \$2016 \$500,000 \$2016 \$500,000 \$2016 \$500,000 \$2016 \$500,000 \$2016 \$500,000 \$2016 \$500,000 \$2016 \$500,000 \$2016 \$200

Source: Urban Institute calculations from Survey of Financial Characteristics of Consumers 1962 (December 31), Survey of Changes in Family Finances 1963, and Survey of Consumer Finances 1983–2016.

Notes: 2016 dollars. No comparable data are available between 1963 and 1983. Black/Hispanic distinction within nonwhite population available only in 1983 and later.

Racial disparity persists in every system across the country, without exception

System	Term	Definition	
Child welfare	Disproportionality	Refers to the proportion of ethnic or racial groups of children in child welfare compa to those groups in the general population. ¹	
Health	Health Disparity	Healthcare disparities refer to differences in access to or availability of facilities and services. Health status disparities refer to the variation in rates of disease occurrence and disabilities between socioeconomic and/or geographically defined population groups. ²	
Juvenile justice	Disproportionate minority contact ("DMC")	Refers to the disproportionate number of minority youth who come into contact with the juvenile justice system. ³	
Education (Achievement)	Achievement gap	When one group of students (such as, students grouped by race/ethnicity, gender) outperforms another group and the difference in average scores for the two groups is statistically significant ⁴	
Education (Special Ed.)	Disproportionate Representation	Refers to the "overrepresentation" and "underrepresentation" of a particular demographic group in special education programs relative to the presence of this group in the overall student population. ⁵	
Economic Development	Historically Underutilized Businesses	Businesses that are disadvantaged and are deemed in need of assistance to compete successfully in the marketplace. ⁶	

Sources: 1) U.S. Department of Health and Human Services, Administration for Children and Families, available at www.childweifare.gov/pubPOFs/racial_disproportionality.pdf; 2) U.S. National. Ubrary of Medicine, available at www.childweifare.avail.org/org/programm/reg/ammary.arg/pi=s368, 4 A insthute of distancial Center for Education Statistics, available at these / available at www.childweifare.gov/pubPOFs/racial_disproportionality.pdf; 2) U.S. National. Ubrary of A insthute of distancial Center for Education Statistics, available at these / avai

Values

Authentic Partnership Shared Power Equity Justice Beneficial Action Mutuality Youth



How Community-Based Participatory Research (CBPR) Addresses the Challenges of Translational Research

Challenge of Translational Research	How CBPR Addresses the Challenge	
External validity	Engages community stakeholders in adaptation within complex systems of organizational and cultural context and knowledge	
What is evidence: the privileging of academic knowledge	Creates space for postcolonial and hybrid knowledge, including culturally supported interventions, indigenous theories, and community advocacy	
Language: incompatible discourse between academia and community	Broadens discourse to include "life world" cultural and social meanings ^a	
Business as usual within universities	Shifts power through bidirectional learning, shared resources, collective decision making, and outcomes beneficial to the community	
Nonsustainability of programs beyond research funding	Sustains programs though integration with existing programs, local ownership, and capacity development	
Lack of trust	Uses formal agreements and sustains long-term relationships to equalize partnership and promote mutual benefit	

Wallerstein, N., & Duran, B. (2010). Communitybased participatory research contributions to intervention research: the intersection of science and practice to improve health equity. American journal of public health, 100 Suppl 1 (Suppl 1), S40–S46

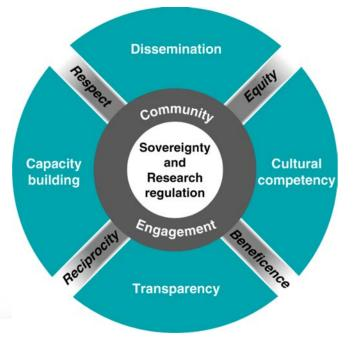
.....

.....

^aHabermas⁸⁷ defines the lifeworld as shared understandings and values developed within face-to-face family and community relationships.

Who decides what is studied?: Community Research Review Board

Key considerations	Significance/s	Example/s
 Understand tribal sovereignty and research regulation Research oversight structures such as tribal IRBs, the IHS IRB, and tribal council research policies and regulations are important to consider in Indigenous communities. 	Tribal sovereignty, respect	Multiple IRB review ⁴³ , NCAI Resource Guide, CRCAIH ⁵² , NIH Tribal Health Research Office
2. Engage and collaborate with the tribal community Involve the community in all aspects of the research process from the initial research question development to the final dissemination of results.	Reciprocity	CBPR ⁴⁵ , Bidirectional knowledge ⁴⁸
3. Build cultural competency Listen and learn from the community about their cultural perspectives.	Respect for persons, traditional knowledge, community values	Cultural competency training ^a
 Improve transparency of research practices Make research goals and processes clear and understandable through frequent communication. 	Beneficence	Bidirectional knowledge ⁴⁸
5. Build tribal research capacity Train and support community members in the research process.	Tribal sovereignty, beneficence, equity	CRCAIH ⁵² , NIH Tribal Health Research Office
6. Disseminate findings in a community-accessible format Collaborate with community partners to use culturally appropriate methods of disseminating and applying the findings.	Beneficence, respect for persons, equity	Digital storytelling ⁶³ , RED Talks ^t



Claw et al, 2018, "A Framework for enhancing ethical genomic research with Indigenous communities," Nature Communications 9

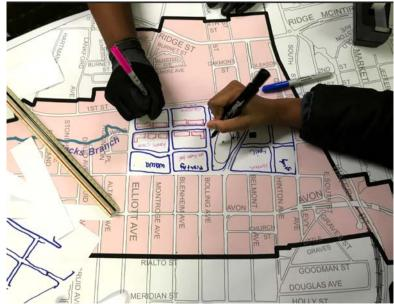
Resident-Driven Design:

Who asks the questions?

Who analyses the data?

Who makes the decisions?







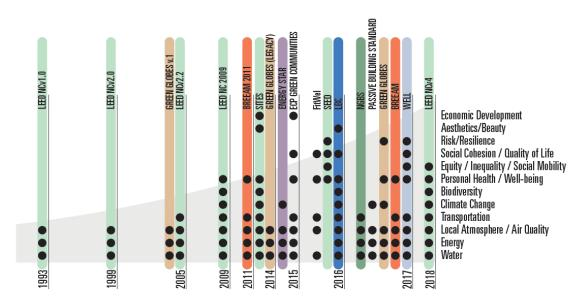






SOCIAL EQUITY

For Affordable Housing Redevelopment



INCREASING INTEREST IN SOCIAL FACTORS IN GREEN BUILDING CERTIFICATION

1. ESTABLISH SHARED GOVERNANCE STRUCTURES

Identify Key Staff and Budget. Identify key personnel responsible for conducting the project and supporting the advisory board and/or steering committee.

Include Community Leadership. Establish a community advisory board (or steering committee for Co-Power and Reparations categories) comprised of residents who will be directly affected by redevelopment.

2. JOINTLY DEFINE PROJECT

Craft Goals. Collaborate with the community leadership to determine goals for the project and shared issues of interest.

Assess Capacities. Work with the community leadership to determine what opportunities and limitations exist for the project.

3. COLLABORATIVELY CONDUCT BASELINE ASSESSMENT

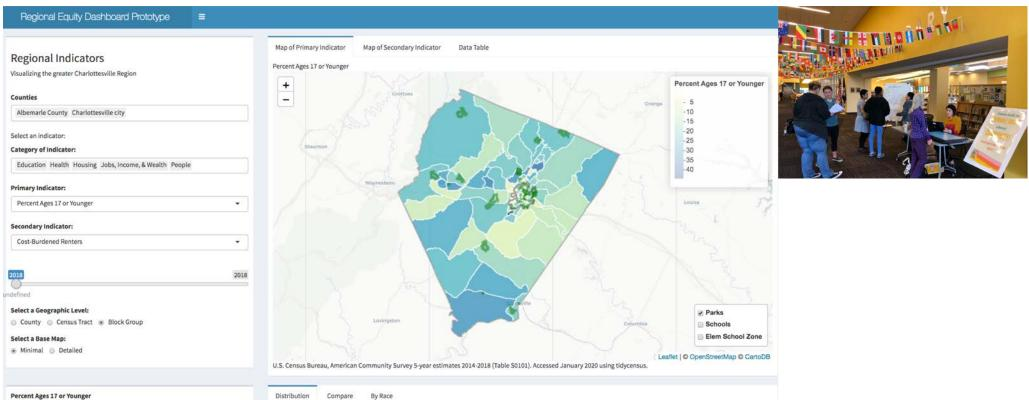
Assess Community Variables. Drawing upon the referenced data sources and methodologies in this document, the project team will conduct its assessment.

Identify Areas of Concern. Review assessment results and identify social impact areas of focus for redevelopment.

4. CO-PRODUCE SOCIAL IMPACT PLAN AND MONITORING PROCESS

Develop a Plan. Work with the community leadership to pursue social impact strategies in target areas of concern throughout redevelopment process (pre-, during and post-redevelopment).

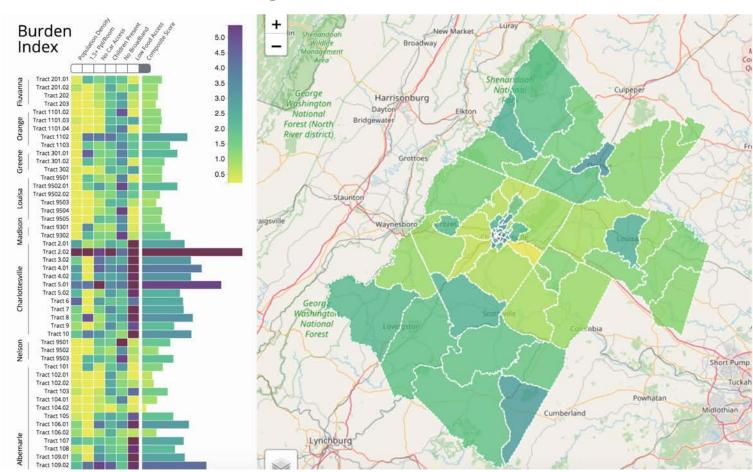
Equitable Governance: Community-Driven, and Data-Rich



The percent of population 17 or younger estimates the proportion of children in the population, ages 0 to 17.

Histograms of Percent Ages 17 or Younger and Cost-Burdened Renters by Census Tract

Visualizing Disparate Burdens & Impacts Understanding the Covid-19 Shelter-in-Place Burden



Social Determinants of Health

Click on the Map for Your Tract's Details

Census Tract 107, Albemarle County

Statistic	Tract	County	Region
Median Household Income	\$ 52,262	\$ 76,234	<mark>\$</mark> 63,860
Average Life Expectancy	76.7 Years	80.65 Years	79.7 Years
Have Bachelors Degree	35.6% of Adults	56.1% of Adults	38.3% of Adults
% Pop White	49.6% of Pop	80.05% of Pop	77.7% of Pop

Resources

For an in-depth look at how social determinants of health shape our local communities, see Jordy Yager's and Sarad Davenport's series, "Determined: Stories of resilience in a broken ecosystem"

Read about our methods using the link above. If you're interested in the details, all of the code is available on our GitHub!

Accessible at: https://virginiaequitycenter.org/democratization-data

Co-Producing Climate Equity Atlases

- Set up Local/Regional Advisory Committee *with Lived Expertise* (Share power)
- Identify what stories need to be told (Set Topics)
- How will you measure progress toward goals? (Choose Metrics)
- Ensure multi-dimensional, human-centered approach (Pair Data **and Stories**)
- Do the work **in community** (via youth engagement, data walks, public exhibits)

I. ESTABLISH SHARED GOVERNANCE STRUCTURES

Identify Key Staff and Budget. Identify key personnel responsible for conducting the project and supporting the advisory board and/or steering committee.

Include Community Leadership. Establish a community advisory board (or steering committee for Co-Power and Reparations categories) comprised of residents who will be directly affected by redevelopment.

2. JOINTLY DEFINE PROJECT

Craft Goals. Collaborate with the community leadership to determine goals for the project and shared issues of interest.

Assess Capacities. Work with the community leadership to determine what opportunities and limitations exist for the project.

3. COLLABORATIVELY CONDUCT BASELINE ASSESSMENT

Assess Community Variables. Drawing upon the referenced data sources and methodologies in this document, the project team will conduct its assessment.

Identify Areas of Concern. Review assessment results and identify social impact areas of focus for redevelopment.

4. CO-PRODUCE SOCIAL IMPACT PLAN AND MONITORING PROCESS

Develop a Plan. Work with the community leadership to pursue social impact strategies in target areas of concern throughout redevelopment process (pre-, during and post-redevelopment).